



WE HELP YOU TO CREATE GREAT PLAYGROUNDS

With:

- 2D EPDM graphic component.
- 3D EPDM graphic components.
- Special play equipment and accessories for your playgrounds.
- Inspiration from our creations.
- Playground plan incorporating your ideas.

CATALOGUE INDEX:

04-07	4soft solution
08-13	2D graphic components
14-19	3D graphic components
20-25	Water fountains
26-31	Tunnels (standard, modular)
32-33	Funpipe Smart
34-35	3D EPDM Playhouse
36-37	Mini arena
38-39	Sports arena
40-44	EPDM Bench-Play
45	EPDM Waste Bin-Play
46-49	Humpy Bumpy
50	Logos and special design
51	EPDM panelling















4SOFT OFFERS ORIGINAL SOLUTIONS **FOR YOUR PROJECTS**

4SOFT COMPANY

12 years of experience in manufacturing EPDM graphic components.

Offer of more than 2500 prefabricated 2D and 3D graphic components made from EPDM.

Cooperation with more than 160 wet pour installation companies in 32 countries all over the world.

Only high-quality products used.





KEY BENEFITS

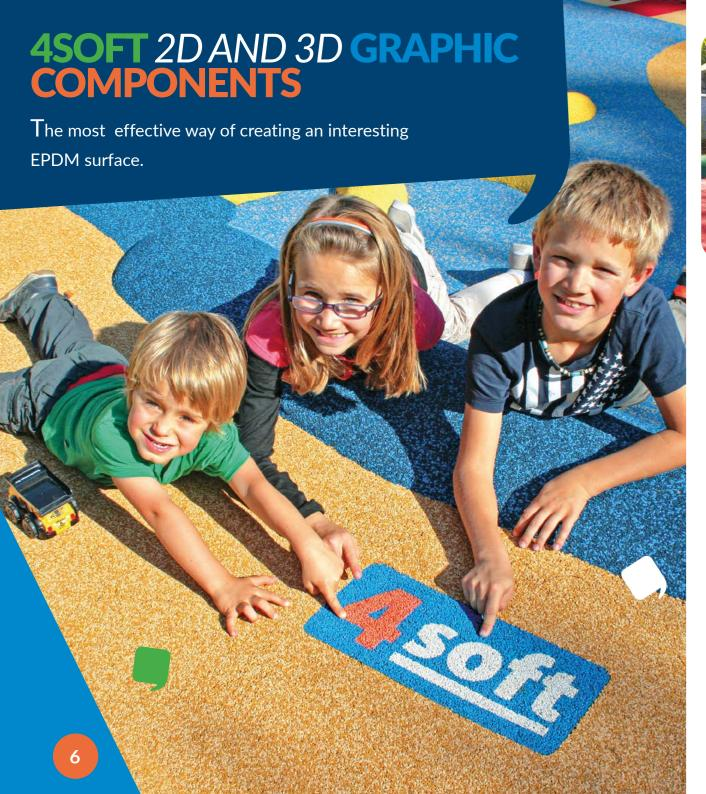
1. FAST

2. EASY

3. EFFECTIVE

4. PERFECT

You can find out more about our products at: epdm-graphics.com





4soft products can be used on any EPDM wet pour surface.

Our graphics make the playground areas:

- more attractive and fun,
- provide added value,
- minimise the risk of warranty claims.







OUR PRODUCTS ARE MADE FROM HIGH-QUALITY EPDM AND POLYURETHANE BINDER.

SLOW, DIFFICULT, EXPENSIVE, BAD...



TO INSTALL MULTI-COLOURED GRAPHICS ON EPDM WET POUR SURFACES YOU NORMALLY NEED:

- a lot of time to shape the graphics to the form needed;
- to wait for each colour to cure before you can start with the next one;
- to prepare templates;
- to have workers skilled in art on the site;
- more time (more days) to finish the surface.

SLOW SOLUTION



FAST, EASY, EFFECTIVE, PERFECT



HOWEVER, THERE IS ALSO A MORE EFFECTIVE WAY OF CREATING AN INTERESTING WET POUR SURFACE

- + create a more attractive (more competitive) wet pour surface;
- + install all component on the top surface layer easily and guickly in just one day;
- + save labour costs and material;
- + make it without needing workers skilled in art in your installation team;
- + finish the project much more quickly and cheaply.

FAST SOLUTION





2D GRAPHIC COMPONENTS

Choose the right EPDM graphic component & glue it!





surface painting.

Specially shaped, no cutting, with oblique EDGES 45° angle which means perfect adhesion of the EPDM wet pour surface around the graphics as well as stable and durable joins.

SMART EDGE means NO CRACKS inside the EPDM graphic components (we do not use knives or water jet cutting).

ALL IN ONE WORKING DAY GRAPHICS AND SURFACE!!!

WE ARE CONSTANTLY WORKING ON **IMPROVEMENTS!**

This is a hand-made product not fabricated on a pressing machine. The reason is simple! Prefabricated graphics looks the same as the rest of the EPDM surface.




4SOFT 2D WET POUR GRAPHICS ARE 10 MM THICK.

FOR UV SENSITIVE COLOURS, WE USE ALIPHATIC BINDER.



STABLE AND DURABLE JOINS!



INSTALLATION GUIDES

For 2D EPDM graphics.

Just glue the graphic component on to the SBR layer or directly on concrete. Take a look at our simple installation guides.



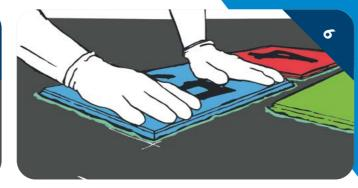
Tools needed to measure the required graphic and the material for gluing.



Measure and copy the graphic on a cured SBR layer along with the required design.



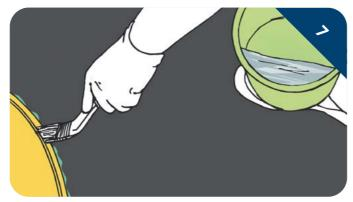
Mix the two-component glue properly. Use standard PU glue for artificial grass. Use the two-component glue for larger patterns or more graphics.



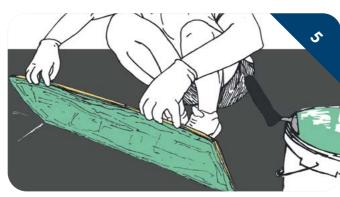
Position the graphic exactly and press it properly to improve glue distribution.



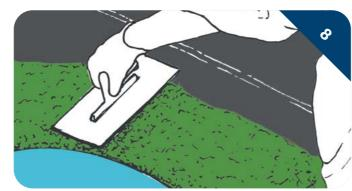
Spread the glue evenly on the underside of your graphic.



Apply the thick binder on the outside edges of the component to avoid them separating from the rest of the EPDM on the top layer.



Make sure the glue is spread evenly and up to the edges



Spread and compress your final EPDM layer properly around the component.



MAKE A SUPERB SURFACE!

CHOOSE THE RIGHT GRAPHIC & GLUE COMPONENTS & THEM



There are many ways of using our 2D graphics to transform a dull EPDM surface into an entertaining and educational place.

ALL YOU NEED TO DO IS JUST CHOOSE THE RIGHT GRAPHIC COMPONENTS AND GLUE THEM.

The rest of the surface installation is then very simple.



3D GRAPHIC COMPONENTS

Simple and fast installation with a great result!

JUST GLUE IT!


3D GRAPHIC COMPONENTS

- ATTRACTIVE ELEMENTS
- PERFECT DURABILITY
- SAFE PLAY
- FAST INSTALLATION


Our 3D graphic elements are certified according to EN 1176-1 standards by TÜV authorities.

You can find out more about our products at:

epdm-graphics.com



Play elements in many ways – soft seats or just safe decorations for playgrounds.





To achieve a great result, combine 3D shapes with standard 2D graphics.

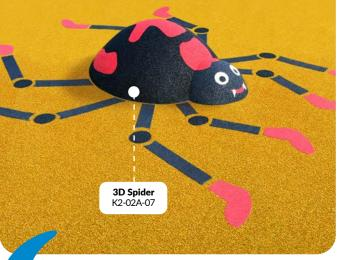


4soft 3D graphics are made only from SBR on the inside and high-quality EPDM on the outside.

Each detail is made from EPDM granules without any additional surface painting.

Children just love them!





More fun for kids than you think!

DOA FASTER & **NEATER JOB!**

INSTALLATION:

- just glue it onto the SBR layer;
- weight depends on size from 10 kg to 180 kg;
- can also be installed on artificial turf, rubber tiles or concrete sub base.

You can find out more about our products at: epdm-graphics.com











Copy the graphic on the SBR layer along with the required design.



Apply the thick binder on the outside edges of the 3D component to avoid them separating from the rest of the EPDM on the top layer.



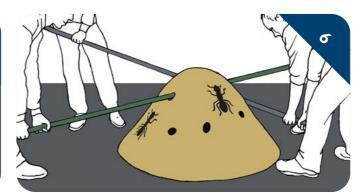
To transport the heavy 3D ladybird or 3D turtle, we install two belts directly on them to make handling



Position one or two components and glue them directly onto the SBR - be careful about the upper side of the component to avoid staining it with the binder!



Position the 3D component and press it properly to improve glue distribution.



Screed and compress your final EPDM layer a

round your 3D component. Cartridges or tubes. For ex-ample, Proline T44 or Extrem FIX.

To transport the heavy 3D anthill, use two iron bars and pass them through the holes.


INSTALLATION For 3D EPDM graphics by 4soft.

Working with 3d graphics is very easy. Just glue them!







You can use two iron bars to attach the belts to the components. After gluing the 3D objects, the belts can be cut away or just pulled out.




OTHER PLAYGROUND EQUIPMENT


" Multiply the play potential of your new projects "














WATER 3D FOUNTAINS

A combination of 3d graphics and splash areas is great in the summer time.

A water nozzle can be installed into any 3D shape according to your requirements.

Water fountains can be a part of standard playgrounds.

IDEAL SOLUTION FOR:

- kindergartens;
- schools;
- public areas and parks;
- public playgrounds;
- swimming pools.



3D Cloud with fountain



You can find out more about our products at: www.epdm-graphics.com






3D Frog with fountain W1-13A-70UV







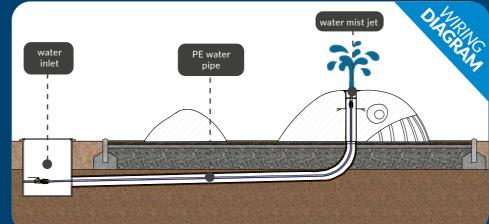
WATER FOUNTAINS TECHNICAL INFORMATION

Easy to connect to the water supply!





ALL YOU NEED IS A STANDARD WATER GARDEN CONNECTION WITH NORMAL PRESSURE!





OPERATING THE NOZZLE

There are two options of controlling the opening and closing the water connection to the fountain:

- a standard water valve:
- **electric button** possibility to set up the duration of water squirting. It works with a 6V battery.





LOW WATER CONSUMPTION

Water consumption depends on the selected nozzle, from 2.5 l/min to 6 l/min.

One water supply can be connected to more nozzles depending on the flow rate of the water connection.









NO PUMP

All you need is a standard water supply with a pressure of 2-3 bar.

You can find out more about fountains at: www.epdm-graphics.com






Length 1200 mm

Diameter 510 mm

Height approx. 650 mm.





EXTREMELY DURABLE TUNNELS MADE OF STAINLESS STEEL.





4SOFT MINI TUNNELS

For safe surface areas.

Very popular play equipment with many design variations.

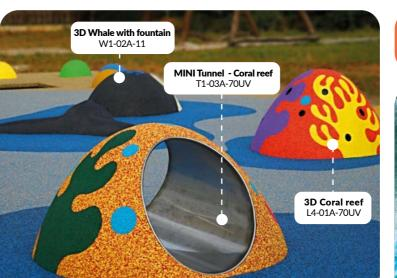
It can be modified according to your request.

Supplied directly with the EPDM surface.

Certified according to EN 1176-1 standards.

LITTLE HILL = LOTS OF FUN!





Simple and fast installation with a great result.

Just Glue It.

DURABLE & SAFE





STANDARD BUILT-IN TUNNELS

Designed to be built into a concrete hill and covered by an EPDM safety surface.

Made from stainless steel.

Perfect when combine with slides and climbing elements.

TÜV certification EN 1176-1.







CAN BE USED IN MANY GREAT WAYS! SIMPLE TO INSTALL.

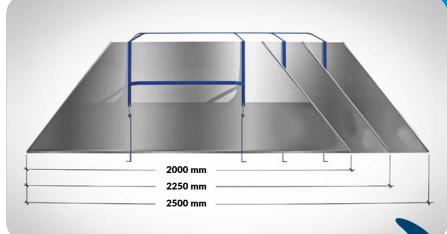







MAKE YOUR PLAYGROUND MORE ATTRACTIVE, THAN OTHERS. WITH 4SOFTTUNNELS





The DIAMETER of these tunnels is 650 MM. LENGTH OF THE BOTTOM PART.

Type 1, 2000mm Type 2, 2250mm Type 3, 2500mm.







MODULAR BUILT-IN TUNNELS


4soft has developed modular stainless steel tunnels, certified by TÜV authorities, to be built into a concrete hill and covered by an EPDM safety surface.

All types of the modular tunnel are available in short and long version.



You can find out more about modular tunnels at: epdm-graphics.com







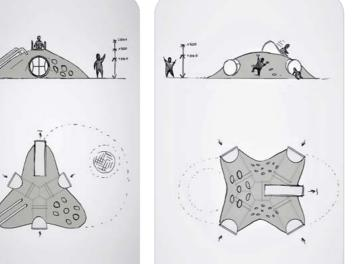


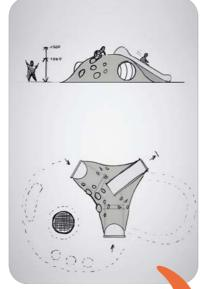


DESIGNED FOR THE SPECIFIC SHAPE OF A 3D HILL.









DESIGNED FOR EXTRAORDINARY PLAYGROUNDS!



LOT OF FUN WITH ONE HILL

























CLIMB UP **SLIDE DOWN** Fun discovering new ways to slide and play. FunPipe SMART - Small T3-01B-FPS


3D EPDM PLAYHOUSE

Fun play element for playgrounds with an EPDM surface.

Consists of a stainless steel core, covered with a certified two-layer safety surface.

Can be used separately as a single element or as a part of a complete playground.

Certified according to EN 1176-1



IT CAN BE MADE IN OTHER THEME-SPECIFIC VERSIONS














Can be climbed over and used as a climbing wall. Its surface is fitted with grips enabling easier movement over it.

A small **UNBREAKABLE** window.







MINI ARENA

Smart and economical solution.

Fun kindergarten playground.

Made for ball games and other exercises.

Perimeter and integrated goals multiply game use.



Boarding can be provided with markings to your requirements.



You can find out more about modular tunnels at:

www.epdm-graphics.com

The mini-goal can also be used on its own, without boundaries.

THE INTEGRATED GOAL CAN ALSO BE **USED AS A BENCH** FOR SMALL PLAYERS.







INTRODUCINGNEW MINI ARENAS!

4soft can provide you with complete design drawings of required mini-arena along with what you desire.





SPORTS ARENA

Smart vandal-proof sports equipment for schoolyards, parks and other places.

The combination of Sports
Arena with 4soft EPDM
graphic components creates
an interesting place full of
activities.

It is constructed of galvanized steel.



Part of goal boarding can be also used as a drawing board.








GREAT EFFECT IN A SMALL SPACE!





the required Sports Arena play-





EPDM BENCH-PLAY

This extra-ordinary and safe bench made from EPDM can be used in many ways and comes in many variations.

GREAT EQUIPMENT FOR:

- playgrounds;
- schools and kindergartens;
- parks;
- outdoor fitness areas;
- sports grounds.

IT SERVES AS:

- safe and durable bench;
- play or exersice equipmnet;
- useful decoration;
- adverting poster.



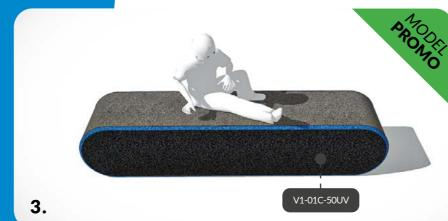




THREE BASIC TYPES / MODELS:









Good meeting place and useful rest area for players and spectators.



100+1 BENCH DESIGNS

Bench as a dominant element of your playground.

SIT OR PLAY!

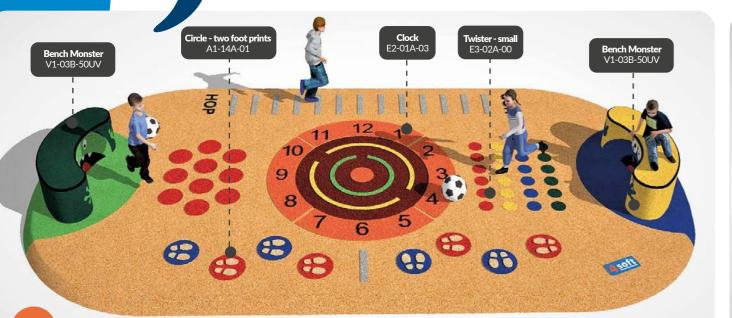
Certified according to EN 1176-1


The bench with the palisade forms a set with a table.



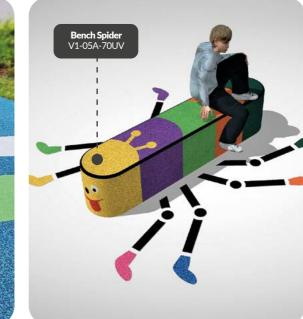


4soft can help you design your required place.









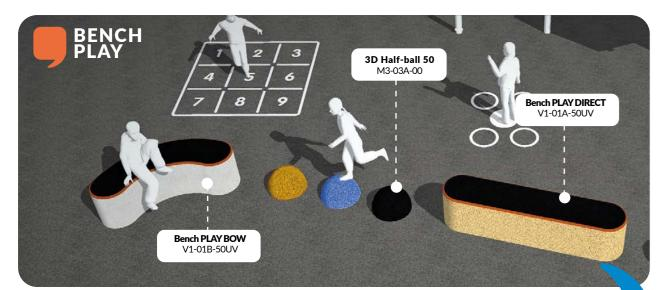
There's no bench like a bench.
It can be more than that!



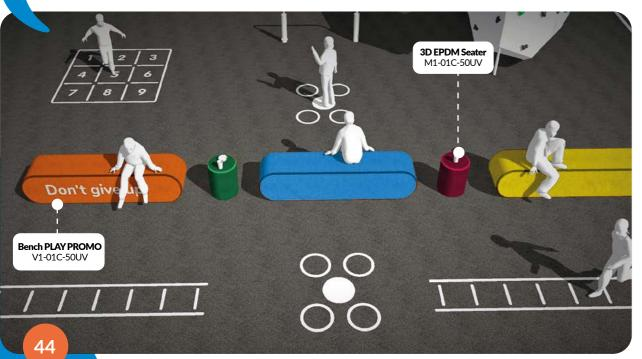


COMPLETE YOUR PLAYGROUND WITH BENCH PLAY





Combining EPDM benches and other 3D graphics components (such as hemisphere, seaters, etc.) Can creates a practical and attractive part of workout and fitness playgrounds.







Our benches can be designed to clients' requirements.

EPDM WASTE BIN-PLAY

Essential equipment to keep playgrounds clean and tidy.

Compatible with EPDM surface and play equipment.



DURABLE

Galvanized steel construction covered with EPDM.



PRACTICAL

Simple opening and cleaning system.
Three containers for sorted waste.




GRAPHICAL

Choose from several colours and designs for the required place.











FOR OUTSIDE & INDOOR USE








Every time a different game, but still at the same place.











CAN BE USED IN MANY GREAT WAYS

Slide, move, drag, & carry Humpy-Bumpy where you need it.













ORIGINAL EQUIPMENT FOR SCHOOLS & KINDERGARTENS

Choose from many designs.




HUMPY-BUMPY - SMALLDiameter: 300 mm, Height: 155 mm
Weight: 9 kg (+/- 1 kg)



HUMPY-BUMPY - BIG

Diameter: 500 mm, Height: 250 mm Weight: 25 kg (+/- 2 kg)



HUMPY-BUMPY - SEATER
Diameter: 400 mm, Height: 300 mm
Weight: 25 kg (+/- 2 kg)

49



LOGOS & SPECIAL DESIGN

A great way of promoting things. Install logos, messages or a special design directly in the EPDM safety surface.

4soft can make your logo according to details sent by e-mail.

Good promotion of your work or investors, municipalities, sponsors or any other organizations that want to be visible on the playground surface.

ONE SURFACE, MANY USES.















EPDMPANELLING

CAN BE USED AS:

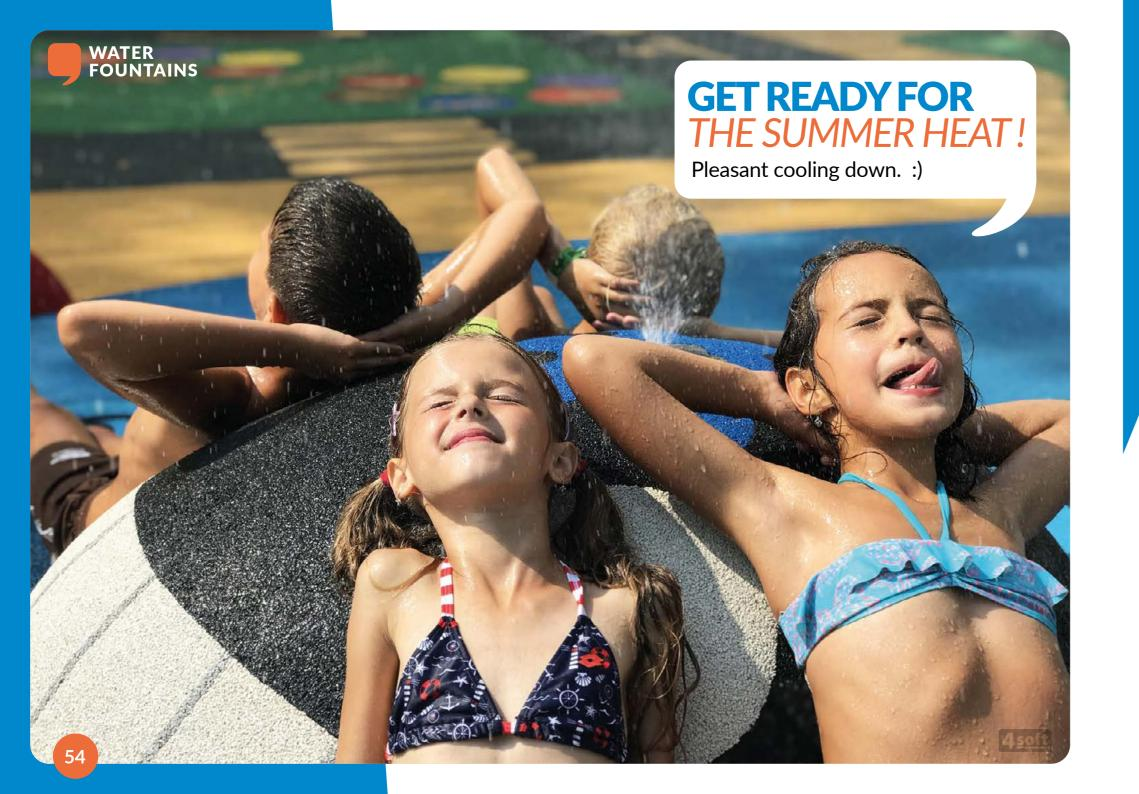
- decoration of corridors, classrooms and offices;
- an unusual durable bulletin board.

Customizable design and size.



4SOFT INSPIRATION

"Help you to create great playgrounds"





GREAT FUN SAFE

One of the great ways of using wet pour graphics is in areas with mist nozzles, in kindergarten playgrounds, or as refreshing points in public areas etc...



The combination of 3D graphics and splash areas is great in the summer time.

A water nozzle can be put into any 3D shape according to your requirements. Water fountains can be a part of standard playgrounds.







4SOFT SPLASH AREAS

Great in the summer time.

The rest of the year it serves as an attractive and original playground.

You can find out more at: epdm-graphics.com

WITH **ALL YEAR-ROUND** USE





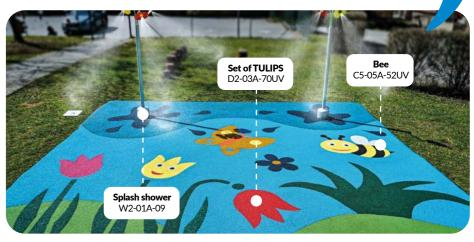







The EPDM surface is water-permeable.

No need for any drainage system.





SPLASH AREA: 4SOFT INSPIRATION











The spray nozzle can be installed into most of our 3D shapes. CHECK OUT www.epdm-graphics.com









PLAYGROUNDS IN PUBLIC PARKS AND GARDENS

We design exactly according to your requirements and wishes.


Each playground is customized.

Each one is an original.

GREAT
PLAYGROUNDS
TESTED DAILY
BY CHILDREN







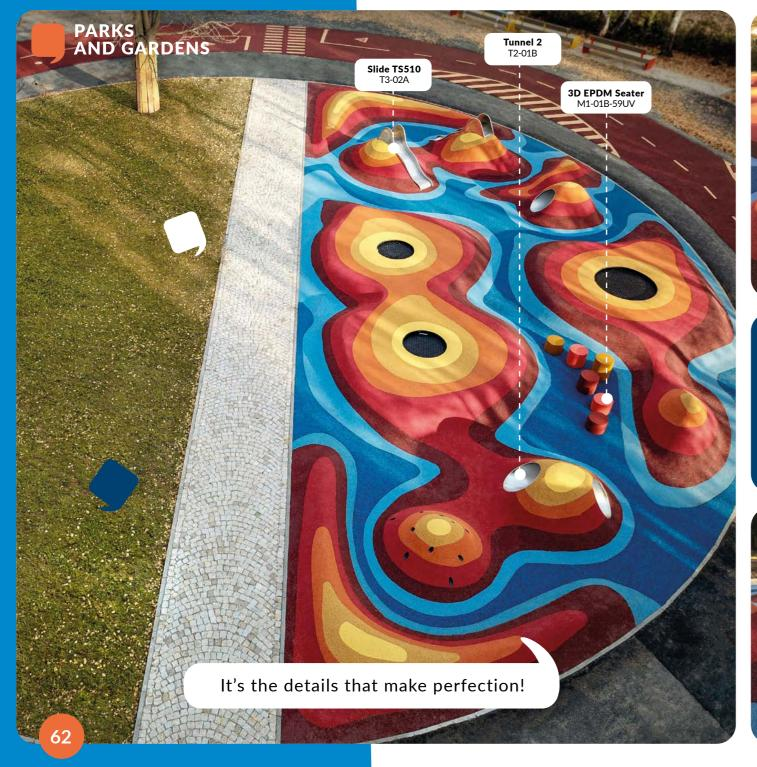





4soft 2D and 3D graphic components multiplying usage of your playground.





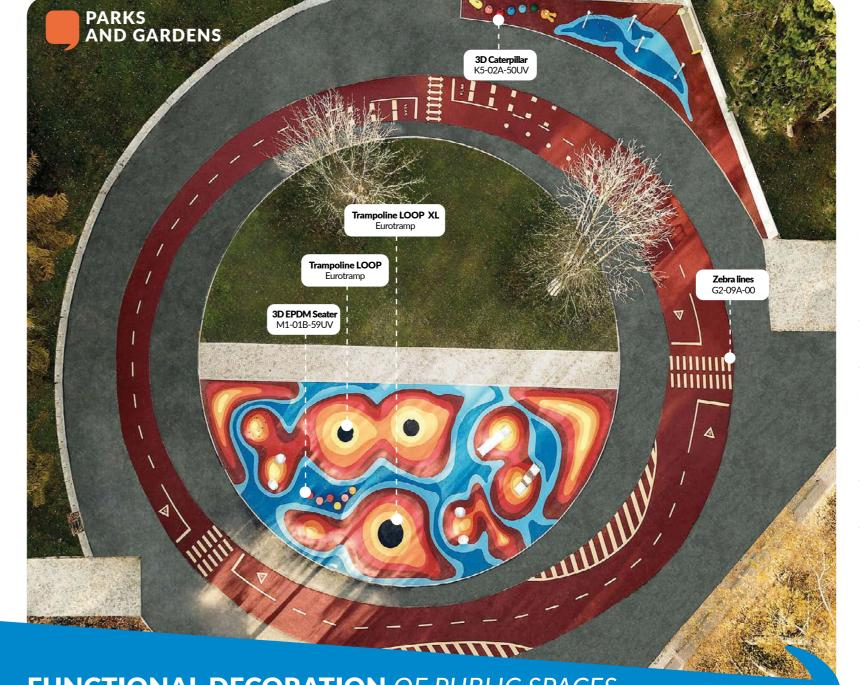




PUBLIC PARKS AND GARDENS



Quality, tested every day by children.



EACH PLAYGROUND IS ORIGINAL

Change boring places into fun and adventurous playgrounds.

We help you to design according to your requirements.

We are not afraid of atypical requirements and ideas. WE LIKE THEM.

FUNCTIONAL DECORATION OF PUBLIC SPACES

4soft products help develop creativity and fantasy.







Safe playground without risk of injury.



We are constantly working on Improvements!



A great
playground to
encourages
kids to Play
and Move.



PLAYGROUNDS FOR SCHOOLS & KINDERGARTENS

An exceptional school needs an exceptional play area for its children to have fun during breaks or after school.





RELAX
BY MOVING!





PLAYGROUNDS FOR KINDERGARTENS & OTHER PLACES


The unconventional design of the playground means much more fun and usable for children.



Change dull old place into a safe and eye-catching play area.







THERE ARE MANY GREAT WAYS TO USE OUR PRODUCTS









STYLISH MODERN PLAYGROUNDS INCLUDE NOT ONLY CLASSIC PLAY ELEMENTS



ORIGINAL 3D PLAYGROUND

The advantage of working with EPDM surfaces is the ability to of shape it into big hills and waves.

You can create unconventional and catchy play elements.



Do playgrounds entice children to move naturally?



We offer many small but useful products to make play areas more entertaining.



4soft can produce atypical hemispheres in individual designs and diameters up to 2.5m and weight about 200Kg. Good on roofs, for example.





PLAYGROUNDS SHOPPING MALLS

Exceptionally durable and safe surfaces with high aesthetic and play value.










For greater stability we use metal anchor for some 3D components.

UNUSUAL 3D PLAYGROUND

Create fully functional playgrounds composed of of these 3D 4soft products.








HOUSING ESTATES

A safe year-round playground without fear of children getting dirty or injured.









MULTIPLY THE POTENTIAL & ATTRACTIVENESS OF THE SPACE

Same place, same play equipment but different impression.



4SOFT GRAPHICS

The most effective way of creating an interesting EPDM surface.























Places for learning, sports, relaxation and entertainment.



Small sports grounds for ball games.









Small traffic parks for ride-on toys.



Our graphics department is constantly working to come up with new 2D and 3D fun themes that will multiply the play potential and attractiveness of your playground.



FUN & SPORT



LEARN & RELAX






MULTI-PURPOSE AREAS

Playgrounds with sports, competition and educational themes.



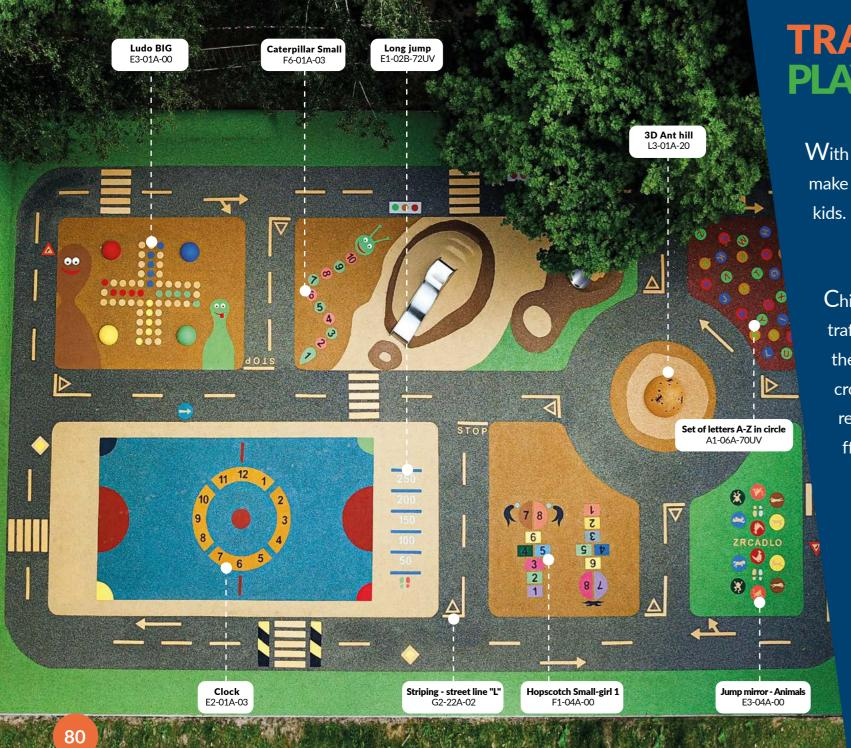






Ares for drawing pictures in chalk.
EPDM graphic components help to
encourage children's creativity.





TRAFFIC EPDM PLAYGROUNDS


With our graphics, it is easy to make traffic playgrounds for small kids.

Children will learn the basics of traffic education - getting over the road safely at a pedestrian crossing and recognizing the colours of traffic lights.



Playgrounds like this increase the quality of time spent outdoors.





Ideal for riding on kids scooters bicycles & toy trucks.



THREE, TWO, ONE, GO!!!



Racing on tracks with different kinds of fun and challenging 2D and 3D graphic components.



FOR KINDERGARTENS PLAYGROUNDS

With one investment we create a area that can also serve as:

- a small sports field for ball games;
- an outdoor classroom with educational graphic elements;
- a place for outdoor theatre performances;
- a small traffic playground for scooters and bicycles;
- an adventure playground;
- awater splash playground great on hot days.



ONE
AREA
MANY
OPTIONS
FOR USE



There are many ways to use our products.

We would like
to suggest some
smart solutions
for your
playgrounds.



A place for learning, sports and entertainment with 4soft products.









RESTAREAS & MEETING PLACES

EPDM surfaces from
4soft graphics are
really suitable
for places where the
emphasis is on safe
movement, maximum
durability and at the
same time a great
look.





Unused area of a school courtyard transformed into a recreation and play area.
















SPORT, PLAY AND FUN IN ONE PLACE!







MULTIPURPOSE AREAS FOR GAMES & SPORT

Use 4soft sports and jumping graphics to create a place not only for ball-game activities.





Use existing asphalt and concrete areas.

This solution saves money you can then use a more pleasant surface.



MULTI-PURPOSE AREAS: 4SOFT INSPIRATION












There are plenty of ways to use a playground, it just depends on your imagination and needs. We help you to create an original playground area exactly according to your ideas.











SCHOOL SPORTSGROUNDS

Thanks to the prefabricated
4softgraphics, sports grounds
can have a wide range of
options for various
movement games and sports.


FOCUSED

ON DIFFERENT AGE

GROUPS OF STUDENTS









By using smartly combined amusing graphic components and sports lines, it is possible to create a single area that meets the demands for classic sports as well as children's games.










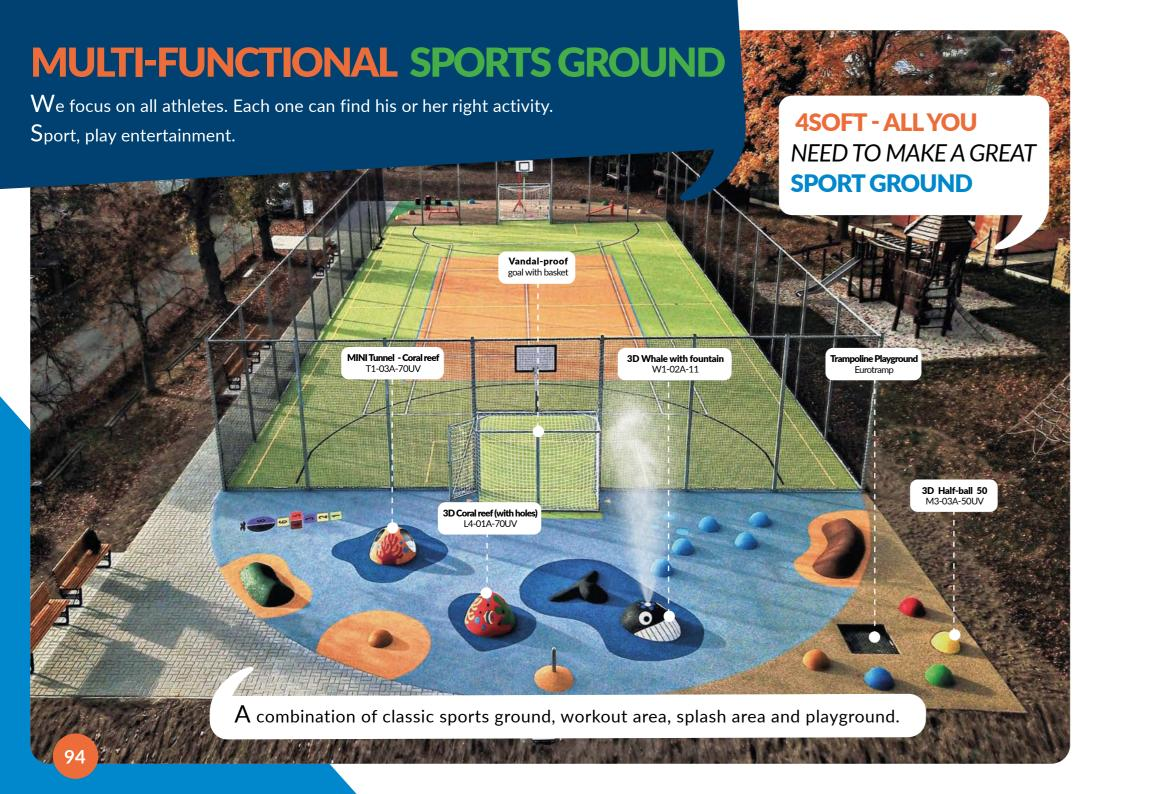


ORIGINAL DESIGN AND EQUIPMENT

Special goal, seating for spectators, entertaining and competition graphics. Make the maximum from small space!













Make the sports grounds truly multi-purpose.



Ideal for outdoor gym classes.




Use the sports & jumping graphics.

GET KIDS TO MOVE!

We design sports facilities with an emphasis on natural interest in being active.









DURABLE AND SAFE

No cracking inside the graphic components. Stable and durable joins.

EFFICIENT AND ECONOMICAL

Combination of sports area and playground.

With one effective investment you get a truly a multi-functional sports area for young and old alike.





4SOFT SPORS GROUNDS: 4SOFT INSPIRATION



We offer effective and smart solution for many clients. CHECK OUT www.epdm-graphics.com



















SUPER GRAPHICS AROUND TRAMPOLINES

Great fun play equipment for all ages.

To Increase entertainment value use 2D and 3D graphic components.

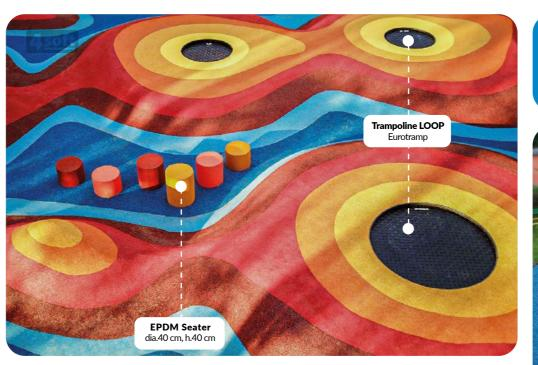


We use Eurotramp trampolines.

EUROTRAMP.







MORE 3D COMPONENTS - MORE FUN



Letters, numbers, footprints and other pictures in EPDM surface gives jumping a goal.





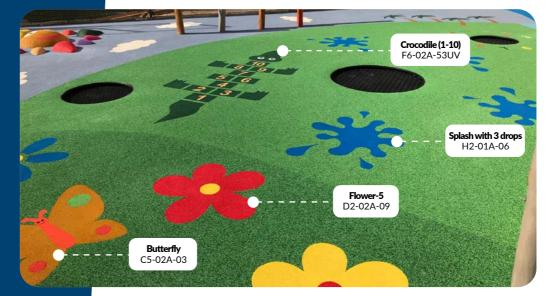




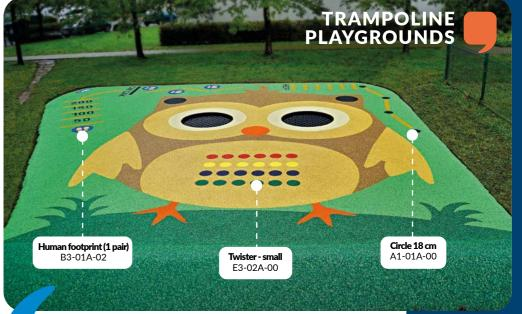
Super combination with hills, slides and tunnels.











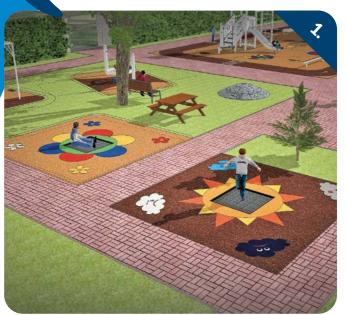
Pictures and 3D elements add interactivity....



TRAMPOLINE PLAYGROUND: INSPIRATION

EXAMPLES & INSPIRATION

These playgrounds encourage children to move and have fun.


















4soft hopscotches, geometric shapes, traffic signs, logos etc.

Make the children happy.
















Even terraces can become a play area!





SAFETY TERRACES

EPDM terraces with 4soft graphics.

These places are usually forgotten when creating wet pour surfaces even though there is often an almost ready sub-base for direct installation.




FAST, EASY, EFFECTIVE PERFECT SOLUTION



A PLACE FOR LEARNING, SPORTS AND ENTERTAINMENT

Cloud D5-04A-57UV

> **Sun-2** D5-01A-03





SAFE WORKOUT AREAS

With EPDM graphics combination with EPDM pictures and symbols creates a spectacular type of sports field.

Can be use for small sportsmen or big ones.

ALL-YEAR

EXERCISE ON A SAFE

EPDM SURFACE


WITH 4SOFT GRAPHICS!











A space that motivates children to participate in movement games.

A great area for active breaks or leisure activities after school.









3D SANDBOX COMBINATIONS ARTIFICIAL & NATURAL SURFACE

Sandpit perimeter in the form of a soft mound becomes an attractive yet safe balancing track for running along.

At the same time it is a perfect perfect place for children to sit.

The inside of the sandpit is ideal for installing other play elements such as tunnels, slides, balancing elements, ball tracks, etc.









With our graphics, we turn ordinary surfaces into interesting places full of activities.



The 3D Seater can be good for playing with sand, sitting on or jumping over.






3D SANDBOX: 4SOFT INSPIRATION

















LIST OF 2D/3D GRAPHICS

"Creativity has no limits"

4SOFT GRAPHICS

Before we start offering a particular graphic to others, we test its effect, function and its potential. We develop a graphics portfolio based on our own experience.





2D BASIC SHAPES

A1-01A-00 Circle Ø18 cm **A1-01C-00** Circle Ø30 cm **A1-01D-00** Circle Ø40 cm **A1-01E-00** Circle Ø50 cm **A1-01F-00** Circle Ø60 cm **A1-01G-00** Circle Ø65 cm **A1-01H-00** Circle Ø70 cm **A1-01I-00** Circle Ø80 cm **A1-01J-00** Circle Ø100 cm **A1-01K-00** Circle 120 cm

A1-13Z-00 Circle Ø30 with graphics A1-14Z-00 Circle Ø40 with graphics A1-17Z-00 Circle Ø50 with graphics A1-16Z-00 Circle Ø60 with graphics **A1-20Z-00** Circle Ø70 with graphics

A1-19Z-00 Circle Ø80 with graphics

A1-21Z-00 Circle Ø100 with graphics **A1-18Z-00** Circle Ø120 with graphics

A3-01A-00 Square 19 cm **A3-01B-00** Square 30 cm **A3-01C-00** Square 35 cm **A3-01D-00** Square 40 cm **A3-01E-00** Square 50 cm **A3-01F-00** Square 60 cm **A3-01G-00** Square 70 cm **A3-01H-00** Square 100 cm



A3-04Z-00 Square 30cm with graphics **A3-03Z-00** Square 40cm with graphics

A3-02Z-00 Square 50cm with graphics











A4-02Z-00

A4-01A-00 Rect. 20 x 15 cm

A4-01B-00 Rect. 40 x 28 cm

A4-01C-00 Rect. 50 x 25 cm


A4-01F-00 Rect. 90 x 70 cm












Bubbles set SMALL (6pcs) A1-11B-50UV

Rect. 40x28 cm with graphics

Bubbles set BIG (6pcs) A1-11A-00





A5-01A-00 Star 17cm **A5-01B-00** Star 50cm **A5-01C-00** Star 100cm





2D FOOTPRINTS









Camel footprint 22 x 20 cm B2-03A-03



Zebra - footprint (1 pc) 24 x 20 cm B2-05A-00



Giraffe - footprint (1 pc) 22 x 20 cm B2-06A-07





19 x 20 cm B2-02A-02

Hippo - foot-print (1 pc)

B2-01A-59UV

19 x 25 cm

Elephant - footprint (1 pc)

30 x 30 cm B2-03A-03



Gorilla - footprints (1 pair 34 x 44 cm B2-08A-07



Turtle - foot-

prints (1 pair)

20 x 17 cm

B2-07A-05

Bird - foot-

print (1 pc) 17 x 13 cm

B1-02A-07

Sheep foot-

print (1 pc)

23 x 9 cm

B4-01A-07











22 x 20 cm B2-06A-07





Frog - foot-print (1 pc) 24 x 18 cm









































Letters 0-9



in circle 50

circle Ø 50 cm A1-03Z-00











Rabbit - foot-print (1 pair) 17 x 30 cm B1-04A-07



Human hand print (1 pair) 20 x 22 cm B3-02A-02



Fish-4

Fish-4

105x75 cm

C1-04B-03

Turtle-1

110x100 cm

C1-06A-05

Crab 115x100 cm C1-07A-59UV

Crab - BABY

C1-07B-59UV

Turtle-2

115x130 cm

C1-06B-04

110x75 cm C1-04A-59UV

Cussed princess













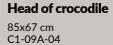






Dolphin-1

C1-08A-61UV





Sea horse 105x60 cm

C1-10A-03



Fish-5 80x75 cm C1-11A-54UV Fish-5 BABY 50x50 cm

C1-11B-59UV















PRODUCTS COMBINATION!

There are many ways to use our







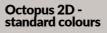


110x95 cm C1-12B-53UV

110x95 cm C1-12A-53UV

Sea star

Frog-1



135x110 cm C1-13A-00





Fish-6

120x86 cm C1-14A-52UV

Fish - salmon

100x26 cm

C1-15A-03

Salamander

115x80 cm

C1-16A-03

Ant Small - 2 28x25 cm C2-01B-07

Ant







100x50 cm C2-02A-07

110x100 cm

C2-01C-01



Squirrel 120x85 cm C2-03A-59UV







100x100 cm C3-01A-52UV



Butterfly 95x100 cm C5-02A-03



Kitty 90x90 cm C3-03A-20



Rabbit 110x75 cm C3-02A-05



Hedgehog 100x85 cm C5-01A-05







products. We would like to suggest some smart solutions for your playgrounds.


















Dog 130x100 cm C3-04A-20




Dino-1

















Elephant

100x95 cm C4-03A- 65UV

Snake-2 (set of 11 pcs)

Snake - Head

Giraffe - male C4-06A-52UV Giraffe - female

Giraffe - BABY

Giraffe - BABY

C4-06D-52UV

C4-06B-52UV

C4-06C-52UV

110x90 cm C4-05B-53UV

520 cm C4-05A-53UV

Buterfly - BIG 270x240 cm C5-02B-03



Bee 110x85 cm C5-05A-52UV



Head of caterpillar 95x52 cm C5-06A-03

Fox C2-04A-59UV

Earthworm

90x55 cm C5-08A-12
















115x120 cm C5-03A-01







For more inspiration CHECK OUT www.epdm-graphics.com











Leaf Linden

D1-02A-53UV

70x90 cm







Palm tree - right 120x80 cm D1-07A-04

Palm tree - left 120x80 cm D1-07B-04



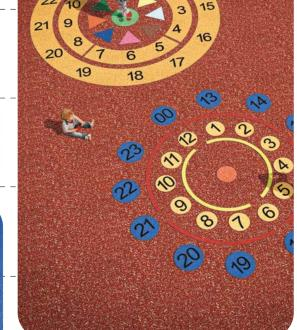


Water-lily 70 cm D1-09C-04













D1-04B-53UV

Four-leaf clover 65x70 cm D1-04A-04

Four-leaf clove

Leaf Oak

45x95 cm

D1-03A-04

















D2-06C-70UV





















•









Stones with letters - 26 pcs 50 cm D4-06A-05

ABCDE BGHDD KIMNO PQRST OVWXYZ

Stones with numbers 1-10 50 cm D4-07A-00

2345 **6** 7 **8** 9 **10**

Stones - 1 pc 47x38 cm D4-03A-00

355

Stone with letter D4-04Z-50UV









Mushroom-1

70x95 cm D3-01A-02



70x105 cm D3-02A-52UV



Pumpkin 90x80 cm D3-04A-59UV









Rainbow 150x60 cm

Moon

71x105 cm

Fire - big

115x80 cm

D5-05A-03

Fire - small

35x25 cm

D5-05B-03

D5-03A-52UV

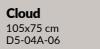



















BE CREATIVE! DO COMBINATION **OF GRAPHIC ELEMENTS.**

USE 4SOFT SPORTS AND JUMPING GRAPHICS TO CREATE A NEW GAMES.





START - FINISH

80x55 cm E1-03A-02



Labyrinth

Ø240 cm E1-01A-20

Sign: START

17x75 cm

E1-03C-02



START

Long jump (0-300)

150x380 cm

E1-02B-21

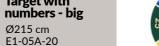
Long jump (50-200)

245x80 cm E1-02A-71UV

Target with numbers 1, 5,10

Ø120 cm E1-04A-57UV

Target with numbers - big Ø215 cm











195x90 cm E1-06A-20



Clock

Ø240 cm E2-01A-03










Hopscotch snail 1-16 - BIG 255 cm E2-02A-20



Hopscotch snail 1-8 - SMALL 175x155 cm E2-02B-20









Hopscotch Kite (1-9) 680x145 cm E2-04A-20



Be creative! Use standard

graphics to create a new

0 1 0 8 Z H

88888808

Twister - big (set of 24 pcs) 200x135 cm E3-02B-00



Compass - 2D 160x160 cm E2-05A-20



.....

000000

.....

.....

00000

.....

>>>>

Ludo BIG (set of 60 pcs) 370x370 cm E3-01A-00

Ludo - Small

(set of 60 pcs)

Hopscotch set 4 x

SQUARES (41 pcs

230x230 cm

E3-01B-00

E3-03A-00



Jump mirror with circles 18 cm 255x113 cm E3-04C-20



MIRROR ME Jump mirror with circles 18 cm

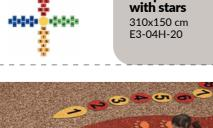


(Quatro)

350x272 cm

E3-04F-00







Snake & Ladders game 900x370 cm E3-05A-53UV



Jump mirror Animals 297x125 cm E3-04B-20









2D HOPSCOTCH

X VIII IX VII V VI IV

4 5

Hopscotch Small-boy 1

Hopscotch Small-girl 1

Hopscotch squares 1-10

220x85 cm F1-02A-00

Hopscotch

numbers I-X

F1-02B-53UV

Hopscotch Big-boy

300x135 cm

F1-01A-00

(1-10)

250x70 cm

F1-05A-20

Hopscotch Different shapes

220x85 cm

squares Romai

250x85 cm

F1-04A-00

250x85 cm

F1-03A-00







Hopscotch astronaut

255x150 cm

F2-02C-59UV

Hopscotch Space rocket

340x140 cm

F2-03A-20

Hopscotch Alien

255x84 cm

F2-01A-53UV



0

5

3 4





Waterman





Hopscotch Castle with letters 370x390 cm F3-01A-00

Hopscotch Palace

with letters

450x380 cm

F3-01C-20

Hopscotch Fairy

250x180 cm

F3-04A-20



Hopscotch Tower 1-6 215x100 cm F3-02B-20



1





550x350 cm F3-03B-53UV

Hopscotch Princess

250x180 cm

F3-05A-20























Hopscotch Fireman 1 220 x 85 cm F4-01A-20



Snake 2 with numbers



86

Caterpillar Small with numbers 1-10 400 cm F6-01B-57UV



Lighthouse with numbers 210x240 cm F7-01A-20

Jump pointed Tower (1-9)

220x74 cm

F7-02A-20



8 7





STOP signal 90x90 cm G2-02A-09





No Parking Ø40 cm G2-23A-57UV

Way direction

G2-21A-57UV

Traffic roundabout

G2-30A-57UV

Petrol station

100x100 cm

Cafeteria

100x100 cm

signal

announcement

G2-05A-57UV

Ø40 cm

Ø40 cm



Hopscotch Fireman 3 240 x 85 cm

F4-01C-20



Hopscotch Diver 230 x 110 cm F4-02A-20



Hopscotch Railway dispatcher 250x85 cm F4-04A-20



4 5 3 2











F5-06A-20



9

0

Caterpillar Big with alphabet



Hopscotch -Crocodile (1-10) 400X160 cm F6-02A-53UV

Caterpillar Small

Bubbles 30 cm with numbers

Ø30 cm

F5-01A-06

400 cm F6-01A-53UV



2D TRAFFIC



Tractor with trailer (12 pcs) 175x350 cm G1-01A-20





Locomotive & wagon (10 pcs) 260x150 cm





Turn left triangle 40x40x40 cm G2-24A-09







G2-27A-09



Striping right of way G2-15A-02



Caution train signal G2-33A-09



G2-06A-57UV



100x100 cm G2-07A-57UV

G2-11A-02



























Lights BIG 45x110 cm G2-01B-07

Lights SMALL 30x85 cm G2-01A-58UV













No entry sign

Ø40 cm

Speed limit

Ø40 cm

G2-32A-02

G2-31A-09

















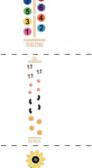







730x230 cm











Striping 180° 85x55 cm G2-25A-02



Striping - Curve G2-29A-02



2D SIMPLE PICTURES

Striping - street line L 100x57 cm

G2-22A-02

Fire hose

48x27 cm

Hydrant

105x60 cm

G3-03A-09

Railway

sleeper

100x35 cm

G3-04A-05

120x55 cm

G4-01A-03

Submarine - 1

G3-02A-58UV

nozzle



H1-06C-03 Emoji smile Ø30 **H1-06A-03** Emoji smile Ø50 H1-06B-03 Emoji smile Ø100

H1-02C-03 Emoji angry Ø30

H1-02A-03 Emoji angry Ø50

H1-02B-03 Emoji angry Ø100







Ghost

105x95 cm

H4-05A-55UV

Hunted house

90x115 cm

H4-06A-58UV

Meteorites

2x(35x25 cm)

H5-01A-03

(11 pcs)

2x Ø7cm

H5-02A-70UV

1x(115x85 cm)

3x Ø40,2x Ø60

,1x Ø10,1x Ø90,

Solar system planets

(set of 3 pcs)

H3-01C-56UV Drop 26 cm

H3-01B-06 Drop 40 cm

H3-01A-61UV Drop 56 a



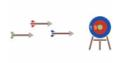


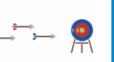





















Dashes 1 pc 80x8 cm G2-10A-02

Petrol station (set of 2 pcs) 60x80 cm G2-08A-02









H1-03A-03 Emoji nictate Ø50 H1-03B-03 Emoji nictate Ø100

H1-04C-03 Emoji screaming Ø30

H1-04A-03 Emoji screaming Ø50

H1-04B-03 Emoji screaming Ø100

H1-05C-03 Emoji crying Ø30 cm

H1-05A-03 Emoji crying Ø50 cm

H1-05B-03 Emoji crying Ø100 cm

H1-06C-03 Emoji tongue Ø30 cm

H1-06A-03 Emoji tongue Ø50 cm

H1-06B-03 Emoji tongue Ø100

H1-03C-03 Emoji nictate Ø30



























Life buoy Ø100 cm G3-01A-09








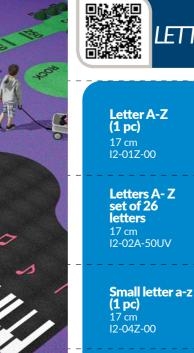














Number 0 - 9

(**1**pc)

(1pc)

I1-01Z-00

Number 0-9

size - 45 cm

I1-03Z-50UV



ABCDE

FGHIJ

K L M N O

PQRST

UVWXYZ

do

zaq

290



Note - 2 - black

Note - 3 - black

35 x 20 cm

I5-01B-07

30 x 8 cm

I5-01C-07

Violin key black

50 x 25 cm

I5-01D-07

Math symbols set (6pcs)

15x15cm (1pc)

I4-01A-07





x + !









Arrow - turn right

Arrow turn left

Striping - Arrow straight + right

Striping - Arrow straight + left

Striping - Round Arrow - right G2-12D-02

Striping - Round Arrow - left G2-12C-02

Striping straight Arrow

G2-14A-02

75x44 cm G2-12B-02

75x44 cm G2-12C-02

G2-13B-02

G2-13A-02



3D Crocodile BIG (2D body with numbers) 620x270 cm J1-01A-20







J2-02A-20



3D Palm tree 420x360 cm J2-03A-05

LUDO big 3D - circle

Ø490 cm

J3-01A-20

LUDO big 3D - square

585x585 cm

J3-02A-20



3D Shark 136x83 cm K1-06A-61UV

3D Crocodile half balls

600x260 cm

K1-07A-20

3D Octopus

295x295 cm

3D Frog

100x130 cm výška 50 cm

K1-10A-70UV

3D Carp

K1-11A-20

180x160x100 cm

3D Snake (5pc)

K1-08B-52UV



































3D Head of

caterpillar

105x70 cm

K5-02B-03

3D Camel

250x150 cm

K4-02A-20

3D Dragon

3D Ladybird "PLAY"







3D Stone with number 0-10 (1pc) 55x55x13 cm

L1-01Z-50UV

3D Flower 240x240 cm L5-01A-70UV



3D Cloud 130x90 cm L2-02A-57UV





M1-01A-09 EPDM Seater

M1-01C-01 30/40/50cm

M1-02A-52UV Seaterwith

M1-02B-57UV graphics

M1-02C-53UV 30/40/50

M1-01B-03

3D SHAPES





K4-03A-53UV



1150x120 cm K5-01B-01





3D Bee



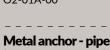
Set of 3D Stones with letter A-Z (26 pcs)

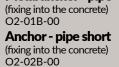
L1-05A-50UV



















3D Sea star 110x110 cm K1-02A-09

3D Turtle

115x130 cm

K1-01A-05



00

3D Crocodile with numbers 500x210 cm K1-07D-20

460 cm

K2-01A-20













3D Stone (1 pc)









3D Ant hill

L3-01A-20

h.60 cm Ø120 cn

small

3D Sun set of (13 pcs)

220x220 cm

L2-01A-03


















3D Winners Podium Ø40 cm M1-03A-01











CUBE with Graphics (5 sides) 40x40x40 cm M2-03A-20



3D CUBE workout (5 sides) 40x40x40 cm M2-03A-21







3D Hemisphere one colour (1pc)

1 colour,Ø 30cm M3-08A-00 1 colour,Ø 50cm M3-03A-50UV 1 colour,Ø 75cm M3-07A-00



Ø 30cm M3-09Z-50UV Ø 50cm M3-05A-50UV





Head of

crocodile with fountain

120 x 75 cm

W1-01A-04

3D Whale

270 x 135 cm

W1-02A-11

with fountain

Miss Hippo with fountain

270 x 135 cm

Elephant

W1-03A-61UV

with fountain

210 x 270 cm

W1-04A-65UV

W1-04B-65UV

3D Globe

Ø 100 cm,

h. 50 cm

with fountain

W1-05B-70UV

any 3D shape according to your requirements.

A water nozzle can be installed into

420 x 360 cm W1-07A-05

3D See Star with fountain 110 x 110 cm W1-08A-09

Dolphin with fountain

W1-09A-61UV

3D turtle with

fountain

h.32 cm

W1-10A-05

115 x 130 cm,

3D Frog with fountain

W1-13A-70UV

280 x 120 x 33 cm

3D Palm tree with fountain







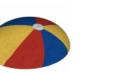




















6

3D Snail

with tunnel

T1-06A-05


3D Turtle

T1-07A-05

3D Frog with tunnel

T1-08A-70UV

with tunnel



Tunnel 3

T2-01C **Tunnel 4**

T2-02A **Tunnel 5** T2-02E

Tunnel Curve



3-EXIT Tunnel T2-02F

T2-02C


4-EXIT Tunnel T2-02G





T3-02B







T2-02H



4-EXIT Tunnel SMALL




































3D Half ball -Football design Ø75 cm M3-04A-20 Ø100 cm

M3-04B-20

Earth East hemisphere M3-06A-70UV

Earth West hemisphere M3-06B-70UV



fountain Ø100 cm. h. 50 cm W1-05A-50UV





3D Cloud with fountain W1-15A-50UV

3D Ball with fountain

Ø75 cm

W1-11A-20













Splash shower 4-flowers

Splash shower 3-flowers

Ladybird with fountain

W1-14A-01

3D Octopus

360 x 360 cm,

h. 80 cm T1-05A-52UV

MINI Tunnel Anthil

MINI Tunnel

T1-03A-70UV

Coral reef

Ø120 cm

Ø120 cm

T1-02A-20

tunnel

W2-01A-09

W2-01B-00















3D EPDM hill height 60 cm M4-01A-50UV

> 3D Emoticon - YES M3-01A-03

3D Emoticon - NO M3-01B-03



3D Camel with fountain 250 x 150 cm W1-06A-20



h.50 cm W1-12A-20



3D HOUSES

--

Mushroom's house Ø 220 cm P1-01A-20





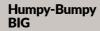
Tip of the submarine Ø 220 cm P1-04A-20











Ø50cm, h.25cm V3-01B-00



3D Bench - cluster Benchozilla

125 x 430cm, h.50cm V1-06A-70UV



Humpy-Bumpy SMALL

Ø30cm, h.15cm V3-01A-50UV





3D Bench PLAY Dragonfly

515 x 510cm, h. 46cm V1-08A-70UV

3D Bench PLAY Caterpillar

175 x 630cm, h.46cm

V1-07A-70UV



Humpy-Bumpy 50 Ladybird Ø50cm, h.25cm V3-02B-70UV



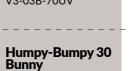




























4SOFT CAN HELP YOU DESIGN YOUR REQUIRED PLACE.


For more inspiration CHECK OUT www.epdm-graphics.com

6













3D Bench PLAY DIRECT

220x46x46 cm

V1-01A-50UV

180x64x46 cm V1-01B-50UV



FURNITURE

3D Bench PLAY DIRECT

180x46x46 cm V1-01C-50UV



Bench PLAY Cluster - Spider 250x260cm,h.46cm V1-05A-70UV









Humpy-Bumpy seater 1

one colour

V4-01A-00











BEWARE OF LOW-QUALITY IMITATIONS!

These kinds of pictures are not

Durable, the paint wears off after
a year or two and the picture disappears.

Request only graphical features made from coloured EPDM granules, which retain their colour for the whole lifespan of the surface even in extremely stressed areas.















PACKING OF THE GRAPHIC COMPONENTS

FAST EASY CHEAP PERFECT

We always try to find the most effective and cheapest solution for packing and transporting our products to customers.

Each consignment is calculated separately according to its weight, dimensions and place of delivery.

It is always more effective to ship more components in one load.



BASIC COLOURS OF COMPONENTS:





signam green RAL 6032

light grey

RAL 7035



teal

RAL 5024

middle grey RAL 7037



blue grey

RAL 5014

dark grey RAL 7015

sky blue

RAL 5015







rainbow blue

RAL 5017



RAL 5019







reseda green

RAL 6025

yellow

. RAL 1012

egg shell RAL 1015



The effect of UV light on EPDM material causes a colour change up to grade 3 on the grey scale according to EN 20105 - A02. FOR UV SENSITIVE COLOURS (as purple, blue, orange, green...) we use aliphatic UV lightstable binder!





